



G3 Series CPAP / BPAP / ASV

Intelligent device knows you better





The G3 series of PAP devices is a new generation of ventilators designed by BMC. The line includes CPAP, Auto CPAP, Auto Bi–Level, Bi–Level ST, ASV and LAB model specifically for sleep lab titration. The G3 series has intelligent, user friendly features, is ultra quiet and includes powerful data transmission. The G3 will bring a new level of comfort to its users.



G3 C20

is a fixed-pressure CPAP (Continuous Positive Airway Pressure) device.

G3 A20

is an auto-adjusting CPAP (Continuous Positive Airway Pressure) device.

G3 B25S

is a fixed-pressure bi-level suitable for patients unable to tolerate standard CPAP.

G3 B20A / B25A

is an auto-adjusting bi-level device with advanced technologies to treat sleep apnea patients who require enhanced pressure support.

G3 B30SV

is an adaptive servo-ventilator for treatment of CSA, MSA and period breathing such as Cheyne-Stokes respiration.





G3 B25VT / B30VT

is a bi-level device with S/T mode with target tidal volume feature for patients with respiratory insufficiency.

G3 LAB

is a bi-level device to be used in sleep labs for treatment and titration of patients with Sleep Apnea and/or Respiratory Insufficiency.



Ultra modern design with a user friendly interface



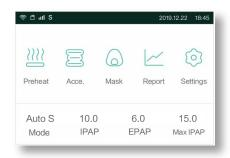


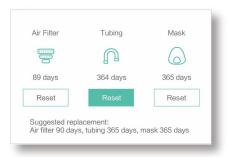
All new humidifier design keeps the G3 compact and attractive.

Innovative PUSH water chamber is simple to use.

Water can be added without removing the water chamber for ease of use.







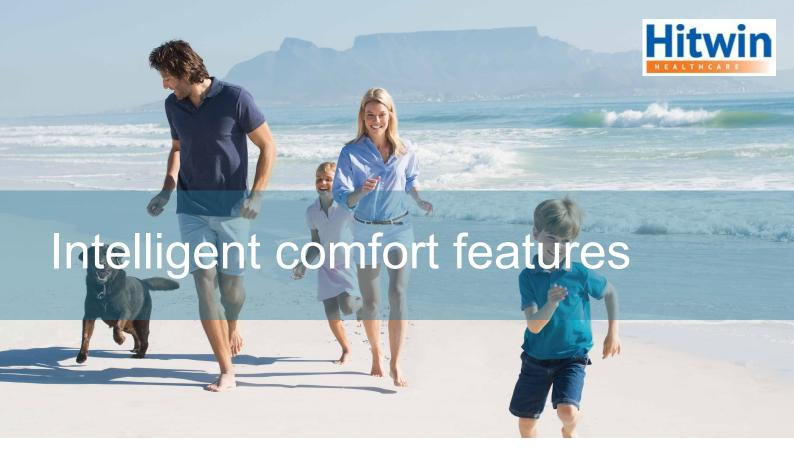
18:56 2019-01-10 7% 0₀ 20°C **&**

Humanized UI Design

- · One button access to frequently used features.
- · A 3.5" screen displays real-time data and waveform feedback in full color.

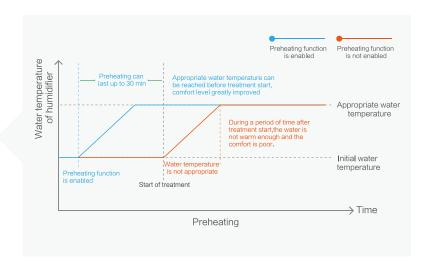
Accessory and supply reminder keeps your treatment healthy and effective

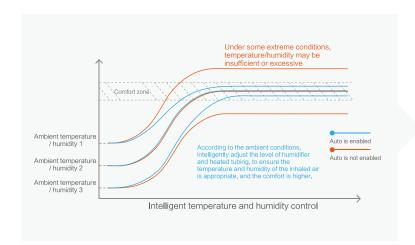
G3 has a clock, temperature and humidity monitor on stand-by, multi-purpose for convenience.



Pre-heat

The G3 series has a pre-heat feature, to warm your humidifier water up for ultimate comfort during cold, dry weather.





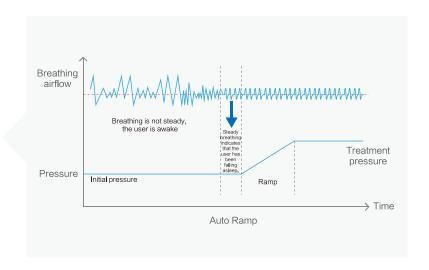
Integrated heated tubing with intelligent Auto Humidity control

Integrated heated tubing with intelligent
Auto Humidity control allows G3 maximum
moisture while ensuring rain out in the
hose is not an issue.



Auto Ramp

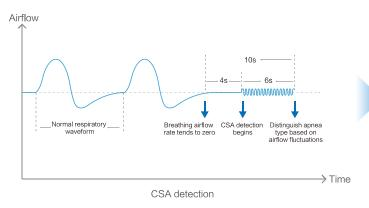
New auto ramp feature senses when the user falls asleep and will adjust ramp time appropriately.





Excellent silence performance

BMC uses multi-stage noise reduction technology to ensure noise performance under 26 dB.

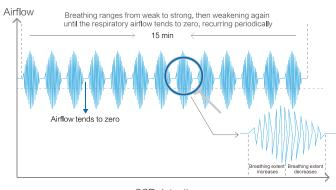


CSA detection

G3 uses oscillating wave technology to determine which type of apneas are best treated with changes in airflow and pressure.

CSR detection

Cheyne Stokes respiration detection included with a continuous monitor built in.



CSR detection



PM2.5 filter box

Extra sensitive users can filter finer dust and allergens with the PM2.5 filter box.

SpO₂ sensor

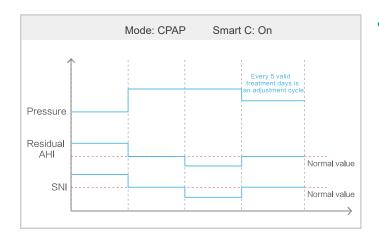
- Finger sleeve type
- Finger clip type





Intelligent Pressure Adjusting Technology - Smart C/A/B

G3 can automatically adjust treatment plan based on changes in patient needs. Care is closer to you with reduced costly visits.

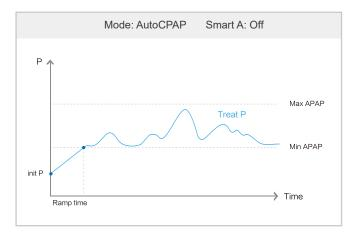


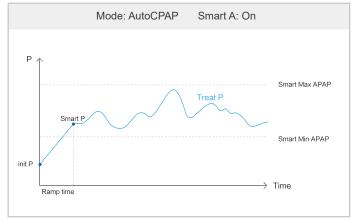
Smart C (CPAP mode)

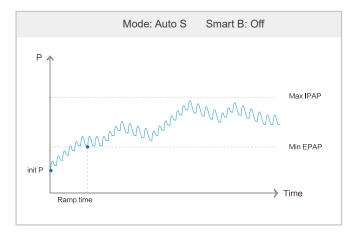
Optimizes the treatment pressure every 5 days according to AHI and SNI.

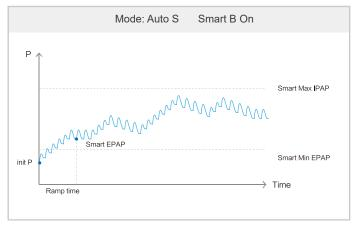
Smart A / B (AutoCPAP / Auto Bi-level mode)

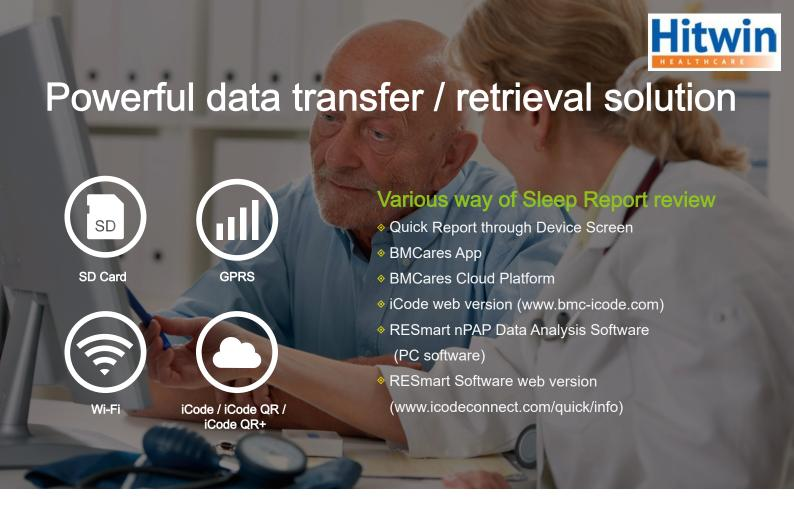
- Provides optimal starting pressure (Smart P / Smart EPAP) to reduce the residual events at the beginning of therapy due to insufficient pressure level.
- Optimizes Minimum and Maximum Pressure in the treatment plan based on P95 / EPAP95 and P50 / EPAP50 over a moving 5-day window.











Complete optional accessories

G3 adopts a series of complete accessories to meet different usage scenarios and needs:



Model Comparison



	G3 C20	G3 A20	G3 B20A	G3 B25S	G3 B25A	G3 B30SV	G3 B25VT	G3 B30VT	G3 LAB
Working mode & functions									
CPAP	•	•	•	•	•	•	•	•	•
AutoCPAP		•							•
S			•	•	•		•	•	•
AutoS			•		•				•
T							•	•	•
S/T						•	•	•	•
Target Tidal Volume							•	•	•
ASV / ASV Auto						•			•
Advanced event detection									
CSA Detection		•	•	•	•	•	•	•	•
CSR Detection						•			•
Comfort features									
Auto Ramp	•	•	•	•	•	•	•	•	•
Auto Humidifier	•	•	•	•	•	•	•	•	•
Auto Heated Tubing	•	•	•	•	•	•	•	•	•
Reslex (Expiration Pressure Release)	•	•	•	•	•	•	•	•	•
Smart C	•	•	•	•	•	•	•	•	•
Smart A		•							•
Smart B			•		•				•
Data									
SD card	•	•	•	•	•	•	•	•	•
RESmart nPAP Data Analysis Software	•	•	•	•	•	•	•	•	•
iCode	•	•	•	•	•	•	•	•	•
iCode QR	•	•	•	•	•	•	•	•	•
iCode QR+	•	•	•	•	•	•	•	•	•
BMCares App	•	•	•	•	•	•	•	•	•
iCode Web Version	•	•	•	•	•	•	•	•	•
Built-in cellular / Wi-Fi module	•	•	•	•	•	•	•	•	•
BMCares Cloud Platform	•	•	•	•	•	•	•	•	•

Prescription Guidelines



Pressure Range

Model	Work Mode	Pressure Range		
G3 C20 G3 A20	CPAP, AutoCPAP	4 to 20 hPa		
G3 B20A	CPAP	4 to 20 hPa		
	S, AutoS	IPAP: 4 to 20 hPa EPAP: 4 to 20 hPa		
G3 B25S G3 B25A G3 B25VT	CPAP	4 to 20 hPa		
	S, AutoS, T, S/T	IPAP: 4 to 25 hPa EPAP: 4 to 25 hPa		
G3 B30VT G3 B30SV	CPAP	4 to 20 hPa		
	S, T, S/T	IPAP: 4 to 30 hPa EPAP: 4 to 25 hPa		
G3 LAB	CPAP, AutoCPAP	4 to 20 hPa		
	S, AutoS, T, S/T	IPAP: 4 to 30 hPa EPAP: 4 to 25 hPa		

Ramp Time

0 to 60 minutes

Reslex (Expiration Pressure Release)

Off, Level 1 - 3

Target Vt (for G3 B25VT, G3 B30VT and G3 LAB only)

Off, 150 - 1500 mL

Rise Time (for BPAP only)

Level 1 - 4

I Sens. (Inspiration Trigger, for BPAP only)

Level 1 - 8

E Sens. (Expiration Trigger, for BPAP only)

Level 1 - 8

Respiration Rate (for BPAP only)

3 - 40 bpm

Inspiration Time (for BPAP only)

0.3 - 3.0 s





Device Size

Dimensions (L x W x H): 265 mm × 145 mm × 114 mm

Weight: 1.7 kg

Heated Humidifier

Humidifier Settings: Off, 1 to 5, Auto (95°F to 154.4°F / 35°C to 68°C)

Humidifier Output: No less than 15 mg H2O/L

Environmental Conditions: Maximum airflow, 35°C, 15% relative humidity

Maximum Operating Pressure: 40 hPa

Pressure Drop with Humidifier: < 0.4 hPa at 60 LPM flow

Maximum Delivered Gas Temperature: ≤ 43°C Water capacity: To maximum fill line 360 mL

Data Transfer

Cellular Module, Wi-Fi

Data Storage

On board: Summary data, all the time; Detailed airflow data, 1 day. SD card: Summary data, all the time; Detailed airflow data, 546 hours.

Electrical Requirements

100 - 240 V AC, 50/60 Hz, 2.5 A Max 100 - 240 V AC, 50/60 Hz, 2 A Max

Static Pressure Stability

±0.5 hPa

Sound Pressure Level

< 26 dB, when the device is working at the pressure of 10 hPa.

Sound Power Level

< 34 dB, when the device is working at the pressure of 10 hPa.

Air Tubing

Туре	Length	Inner diameter	
15 mm standard tubing	6 ft. (1.83m)	15 mm	
22 mm standard tubing	6 ft. (1.83m)	19 mm	
22 mm heated tubing	6 ft. (1.83m)	19 mm	

PM2.5 Filter

Efficiency: > 95% for 2.5 micron dust

Specifications are subject to change without notice.



Leading Distributor in India:

Hitwin Healthcare Pvt Ltd is a leading healthcare company with prominent marketing of respiratory, Sleep related medical products that address the needs of patients in institutional and homecare settings. Our primary product line includes Respiratory, Sleep Therapy, Sleep Diagnosis, Wound Care, Pulmonary Drug Delivery, Stationary and Portable Supplemental Oxygen.



Get Direction: https://bit.ly/39AE7Vi

7/10, Jaganathan Nagar 2nd Main Road, Arumbakkam, Chennai, India - 600106.

Ph: 91 44 4684 5555 (20 Lines), 91 44 4233 3313

Mob: 91 93441 66778