

# Lemongrass Plant Cultivation

नींबू जैसी खूशबू प्रदान करने वाली सुगन्धीय घास



Contact Us: +91-9799931200, +91-9799930900, and +91-8529388815 Email: amritanjaliayurved2@gmail.com

Website: https://amritanjaliayurved.com/

नींबू घास की व्यवसायिक स्तर पर खेती

## Introduction:



Lemon grass also called Cochin Grass or Malabar Grass is native to India and tropical Asia. It is grown and found in different parts of India and is used in perfumes business and also for medicinal purposes. Lemon is also used as a pesticide and preservative. Research shows that lemon grass has anti-fungal properties. Because of Lemon Grass wide spread use in different industries, Indian farmers have started cultivating it in huge amount. In the coming years, you can surmise that farmers involved in Pharmaceutical and Perfumes industry, Lemon Grass plantation will be pre-

ferred because of its widespread demand.

**Lemon Grass Variety: Cymobopogon Flexuosus Nees** 

# Usage:

### Lemongrass is used in two forms:

### 1. Lemon Grass Oil Uses:



This form of Lemon Grass is the most popular and beneficial way to use in Industries. The oil is extracted from the leaves and stem of lemon grass plant. Lemon Grass oil is used in the making of soaps, and also in perfumes, scents, attar and incense sticks (agarbatti). Lemon Grass oil is also used as medicinal herbs.

### 2. Lemon Grass Leaves Uses:

**D**ry Lemon grass leaves are widely used in Herbal tea, Lemon tea and various other types and varieties of Herbal tea. Herbal Tea producing companies use Lemon Grass leaves in great quantity. In India, Lemon grass leaves (especially grown in Madhya Pradesh) are exported to major Herbal Tea Companies based in Eng-



land and France. Apart from the above mentioned uses, Lemon Grass oil has various other uses. It is used in Kadaa (Concentrated liquid) to recover from illness. Lemon grass oil gives a cooling effect which is extremely helpful in curing cold and other respiratory problems. When combined with Black Pepper in the form of Concentrated liquid (Kadaa) it helps in kidney related diseases. It is also used for reliving muscles pains and joint pain.

## Preparing The Soil:

Once it is cultivated, it can be yielded for the next 5years. The soil has to be ploughed well, so that it is aerated enough. Labour intensives & capital intensives ways of ploughing can be use.

### Manure & Fertilizers:

Cow dung Manure or Composite Manure should be used in good amounts for Lemon Grass cultivation. While tilling/ preparing the soil for cultivation itself you should use the manure. Manure should be used 5 times in a year and spread around the roots of the plant for best results. On an average, use 10 tons per acre of Manure for Lemon Grass plantation.

As far as chemical fertilizers are concerned, on an average you can use 60 quintals Nitrogen, 16 Quintals Phosphorous and 16 quintal Potassium. 1/3 portion of this mixture of Chemical fertilizers should be used while tilling/ preparing the soil and the remaining at the time of mowing.

### **Plantation Process:**

Use a small spade to dig about 5-6 centimeters deep and then plant the Lemon Grass sapling. If the hole is dug deep then there is possibility of the roots to rot. Before planting, make sure you remove dry leaves and waste roots from the sapling. Put the sapling straight in to the hole. After planting cover the plant with mud and press it well and also water the plant or field after planting other sapling. Make sure there in no watering



logging in the field or around the sapling. There has to be minimum difference of at least 30-45 centimeters between each sapling. For good yield makes you have a distance of at least, 40 by 40 centimeters between each sapling.

### **Irrigation Process:**

Once if the irrigation is done properly, then lemon grass doesn't require too much watering. But you have to make the soil has to have moisture content in it. During summer, irrigation/watering should be done within 10 days and 15days in winter. This is result in best result of the plant.

Weeding is required only in the first plantation year, as unwanted plants keep reducing with each year.

### Harvesting:

Within the first 180days of plantation, the plant is ready for harvesting. Cut the plant 10-15cms from the ground level. The plant regrows after the first harvest. Infect within 90-120 days it is ready to harvest. Like this, after every 90-120days from harvest the plant is ready for harvesting. Therefore, you at least get 2-3 harvests a year from Lemon grass plants. If the land is not very fertile and there



is water shortage, even then you get 2harvest from this plant.

# Economics Of One Acre Lemongrass Cultivation:

Distance (in acre)	Sapling (in land)	Cost of plants (per plants)	Total	Other expenses(as per requirement)	Cost of cultivation		
1X2 ft	20,000	3 Rs./-	3X20000 = 60,000 /-	Fertilizers Land preparation Labor expenses etc.	60,000 /-		
Total Cost Of Cultivation: 60,000/-							

# Income:

Only for oil								
Income Of Year	Oil (in year)	Company buy-back (per lit)	Total					
1 <sup>st</sup> Year	120 liter	1000 Rs. /-	120X1000=					
			1,20,000					
2 <sup>nd</sup> Year	120 liter	1000 Rs. /-	120X1000=					
			1,20,000					
3 <sup>rd</sup> Year	120 liter	1000 Rs. /-	120X1000=					
			1,20,000					
4 <sup>th</sup> Year	120 liter	1000 Rs. /-	120X1000=					
			1,20,000					
5 <sup>th</sup> Year	120 liter	1000 Rs. /-	120X1000=					
			1,20,000					
Total 5 Year Income: 6,00,000/-								

# LEMON GRASS LEAF FARMING:

Distance (in acre)	Sapling (in land)	Cost of plants (per plants)	Total	Other expenses(as per requirement)	Cost of culti- vation			
1X2 ft	15,000	4 Rs./-	4X15000 = 60,000 /-	Fertilizers Land preparation Labor expenses etc.	60,000 /-			
Total Cost Of Cultivation: 60,000/-								

**Only for Leaf Income Of Year Dry leaves Company buy-back** Total (per kg) (in kg) 1<sup>st</sup> Year 75,000X3= 75000 kg 3 Rs. /-2,25,000/-75000 kg 2<sup>nd</sup> Year 3 Rs. /-75,000X3= 2,25,000/-3<sup>rd</sup> Year 75000 kg 3 Rs. /-75,000X3= 2,25,000/-4<sup>th</sup> Year 75000 kg 3 Rs. /-75,000X3= 2,25,000/-5<sup>th</sup> Year 75000 kg 3 Rs. /-75,000X3= 2,25,000/-Total 5 Year Income: 11,25,000/-

# **Technical Support & Services:**

**W**e also provide technical support for farming. Our Service Department with technically qualified staff provide after sales service and farmers' advisory services to our customers to get better plant establishment and faster growth of Herbal and Horticultural plantations.

We have largest network of employees who deliver Plants to customers at their door steps. Free technical services to customers on planting method, management practices and plant protection measures. Our teams of Agricultural Experts periodically visits and supervise the plantations and suggest necessary guidelines to get better growth and higher returns. The income & expenditure indicated by the company is an approximate figure, as it also depends on the nature and hard work of the farmer.

### Services:

- 1. This includes Supervision, consultancy, guidance, Transportation cost first year.
- 2. First production start after 1<sup>th</sup> year and production will remain for next 5 year.
- 3. Buy back agreement of Lemongrass.
- 4. The income expenditure indicated by the company is an approximated figure, as it also depends on the nature and hard work of the farmer.

## Terms And Conditions Of Company:

- 1. For 1 Acre plantation the cost of Plants is Rs. 60,000/-, out of which 50% i.e. Rs. 30,000/- has to be paid before the cultivation and the remaining half after the planting is done.
- 2. The Buy Back Agreement Stamp paper of Rs.100/- has to be stamped by District Court of your area.
- 3. For 10 Acre or more yield the buy Back Agreement Stamp Paper will be of Rs.500/-.

## For More Information Contact Us:



### AMRITANJALI AYURVED OPC PVT. LTD.

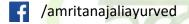
ISO 9001-2015 CERTIFIED GMP CERTIFIED 9, SAHELI NAGAR UDAIPUR, RAJASTHAN

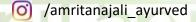
Contact Number: +91 9799931200, +91 9799930900, +91 8529388815, 0294-3552860

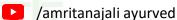
Email: amritanjaliayurved2@gmail.com, amritstevia@gmail.com

Website: www.amritanjaliayurved.com, www.amritanjaliayurved.in,

www.amritanjaliayurved.net









We, Amritanjali Ayurved (OPC) Pvt. Ltd. are one of the reputed manufacturers and exporters of Herbal products like Dry powder, Nixoderm Skin Ointment, Cavifast Dental Cream, Cavisan Dental Cream and much more. These products are processed using natural herbs and quality ingredients, sourced from trusted names of the industry. As demands of our clients differ from each other, we are offering our products in different size packaging as per their requirements. Owing to superior quality, effectiveness, purity, precise composition, healthy to use and long shelf life, our products are used in various commercial areas like parlors, spas, pharmacies, cosmetic industries and for daily use also. Since our establishment, we have been associated with dedicated team of professionals, who are experienced and knowledgeable professionals. Our entire team is assigned with different activities who work in complete sync to process good quality Herbal Products. We provide regular training sessions to them, organize workshops and seminar in order to sharpen their industrial knowledge and skills.