

- INDIA'S #1 GENSET BRAND
- 15 5200 kVA



# 40 - 125 kVA

Prime Rating at rated rpm (as per ISO8528) 1		kVA	40	40	45	62.5	62.5	82.5	100	125	125HD
		kW	32	32	36	50	50	66	80	100	100
Genset Model			KG1-40AS	KG1- 40WS	KG1 - 45WS	KG1-62.5AS	KG1- 62.5WS	KG1- 82.5WS	KG1-100WS	KG1-125WS	KG1-125WS HD
Frequency		Hz	50	50	50	50	50	50	50	50	50
Power factor		lagging	0.8	0.8	8.0	0.8	0.8	0.8	0.8	0.8	0.8
Voltage		V	230 (1Ø ) & 415 (3Ø) 415 3Ø								
Governing class (As per ISO 8528 Part-V)			G2	G2	G2	G2	G2	G2	G3	G3	G3
Noise level		dBA	< 75	< 75	< 75	< 75	< 75	< 75	< 75	< 75	< 75
Fuel Consumption*	At 100 % Load	Ltrs/Hr	9.9	9.2	10.3	16.2	14.1	18.8	21.9	27.4	27.5
	At 75 % Load		7.9	7.4	8.7	12.7	11.3	13.8	16.9	20.2	21.4
	At 50 % Load		5.8	5.5	5.9	8.9	7.5	9.9	12.2	15.3	15.3
Fuel tank capacity		Ltrs	100	100	100	150	150	150	230	230	230
Weight of genset with canopy (approx.)	Dry	Kg	1270	1250	1250	1700	1420	1710	2040	2090	2520
	Wet	Kg	1370	1335	1335	1825	1550	1840	2240	2290	2730
Overall dimensions of genset *	Length	mm	2400	2550	2550	3150	2800	3200	3200	3200	3650
	Width	mm	1050	1050	1050	1200	1100	1100	1300	1300	1350
	Height	mm	1670	1450	1450	1635	1595	1595	1795	1795	1915
Electrical Battery starting voltage		Volts-DC	12	12	12	12	12	12	12	12	12
ENGINE			•			•		•	•	•	
Engine Model			HA494TCI G1	3R1040TA G1	3R1040TA G1	HA694TCI G1	4R810TA G1	4R1040TA G1	4K1080TA G2	4K1080TA G2	6R1080TA G1
Rated output (Prime Continuous rating as per ISO 8528-1)		kW	41.19	41.2	41.2	61	61	74.8	114.7	114.7	114.7
		HP	56	56	56	83	83	102	156	156	175
No. of cylinder		Number	4	3	3	6	4	4	4	4	6
Cubic capacity <sup>2</sup>		Ltrs	3.77	3.12	3.12	5.65	3.24	4.16	4.32	4.32	6.49
Bore x Stroke		mm	100 x 120	105 x 120	105 x 120	100 x 120	96 x 112	105 x 120	105 x 125	105 x 125	105 x 125
Rated Speed		RPM	1500	1500	1500	1500	1500	1500	1500	1500	1500
Aspiration		NA/TC/TA	TC	TA	TA	TC	TA	TA	TA	TA	TA
Lube Oil change period		hrs.	500	500	500	500	500	500	500	500	500
Lube oil Sump Capacity		Ltrs	8.3	8	8	11	10	10	14	14	18
Coolant Capacity		Ltrs		11.5	11.5		17.5	24	21	21	28
ALTERNATOR		_									
Insulation Class			Class H								
Alternator Efficiency (at 100% load) 0.8 pf**		%	89.2	89.2	89.2	91	91	91.4	92	92.5	92.5
Max Voltage Dip at Full Load 0.8 pf Lag		sec	<u>&lt;</u> 16 %	<u>&lt;</u> 16 %	<u>&lt;</u> 16 %	<u>≤</u> 20 %	<u>≤</u> 20 %	<u>&lt;</u> 20 %	<u>≤</u> 20 %	<u>≤</u> 20 %	<u>≤</u> 20 %
Max Time to build up rated voltage at Rated RPM		< 5 sec provided engine reach the rated speed						Voltage recovery time 6 sec			

For intermediate ratings, kindly contact nearest KOEL office

#### Notes

- ^ Tolerances Apply
- \*With 0.845 Specific Gravity of diesel ( 5 % Tolerance )

- \*\* Efficiency of Alternator as per standards IS 4722 and IEC 34-1

 $For Site \ Conditions \ other \ than \ standard \ operating \ conditions \ consult \ KOEL \ for \ available \ prime \ power.$ 

# Prime rating and Stand-by rating 1



'Prime power' is designed for Unlimited hours, as compared to 'Emergency stand-by' designed for 200 hours in a year. Prime rated Gensets also permit 10% temporary overloading. Users need to carefully select the Genset rating to meet their requirement. KOEL offers Prime power as a standard offer. Contact KOEL for stand-by ratings.

# Engine capacity does matter<sup>2</sup>



Engine capacity (cc) plays a vital role in Genset performance. Higher engine capacity leads to a robust and stable Genset performance.

Higher engine capacity also enables the Genset to respond quickly & positively to sudden load additions.

## Canopy

- · Ease of Access and Serviceability
- · Aesthetically designed, weather and sound resistant enclosure
- Insulation conforms to UL94-HF1 class for flammability

# Controller

- · Microprocessor based
- · Graphical LCD display
- · Best in class monitoring and diagnostic Capability
- Integrable with AMF, synchronization & communication configurations

# **Engine**

- O2E Series: Low emission, high efficiency engines
- Compact, Robust and Rugged Design
- · 500 hours lube-oil change period

# Alternator

- · Best In Class Efficiency
- Special Windings to Reduce Harmonics
- Vacuum Pressure Impregnation and epoxy gel coating on the winding



# **KOEL's approach to meet revised CPCB norms**

Revised CPCB norms are aimed at protecting the environment by reducing Genset emissions and improving emission quality. These are some of the most stringent emission norms in the world.

To meet the new norms, KOEL R&D team had choice of multiple technologies. While selecting the technology, KOEL laid significant emphasis on long term needs of users viz:

- High reliability and durability of Gensets: Owing to extreme operating conditions in India, preference has been given to robust configurations that have been running successfully for several years.
- Low running costs: An effort to reduce emissions tends to increase the running costs. KOEL has succeeded in achieving both in the same design.
- Optimized fuel efficiency as per actual usage: KOEL Green Gensets are tuned to provide maximum fuel efficiency in the most common operating band. At KOEL, we call it **O2E series** (Optimal Operating Efficiency).
- Affordable, On-site support: Proven technology ensures that product support is available close-by, without waiting for a specialist. KOEL team has taken special efforts to keep complex technologies at bay, which may require high on-site maintenance costs.

All this, while keeping the initial costs within the reach of a smart Genset buyer.

# Integrated

## **Best-in-class Fuel Efficiency**

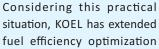
Koel Green Gensets offer a unique combination of CPCB norm compliance and enhanced fuel efficiency. Across the range, KOEL Green Gensets offer substantial savings in fuel cost.

### **O2E Series (Optimal Operating Efficiency):**

Genset ratings are selected based on the present load and future expansion. Fuel efficiency of most Gensets is optimized at the full rating of the Genset.

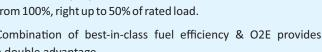
In practice, Gensets rarely get loaded to full capacity. Power demand variations across day & night, weekdays & weekends.

Summer & winter lead to an average 50-70% loading on the Gensets.





Combination of best-in-class fuel efficiency & O2E provides a double advantage.



#### Integrated



## Genset Controls at your finger-tips

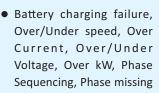
There is no comfort like being in command. KOEL Green Gensets put the command in your hands. Micro-processor based Genset controllers display a host of Genset

parameters and put all controls at your fingertips.

# Monitoring Features -

- Phase Voltages, Phase Currents, kVA, kW, kWh, kVAr, Power Factor
- Lube oil Pressure, Engine Temperature, RPM, Run Hours, Number of starts, Fuel Level, Auto / Manual Stop
- Battery charge condition
- Common Alarm / Hooter output, AMF feature with ATS

#### Diagnostic Features -



 Low Lube oil Pressure, High Engine Temperature,

#### KG645 / KG934 Controller



Low/High battery voltage, Low Fuel Level, Over Crank protection, Routine Maintenance indicator, Genset Test Facility

### **Optional Features-**

Modbus communication

# Integrated



# **Peace-of-mind Ownership**

KOEL Green Gensets have always been preferred for their robust design and reliability over long usage life.

KOEL Green range carries the confidence of well-established and proven engine platforms. For compliance to revised CPCB

norms, KOEL has carefully selected those technologies which not only retain, but enhance Gensets durability and on-site serviceability.

Thus, KOEL Gensets offer you many years of trouble-free performance; backed by the assurance of prompt support. Peace-of-mind driven by product reliability and low cost of ownership.

# The Promise Behind The Product





#### **KOEL Green Brand**

KOEL Green is the Genset brand of Kirloskar Oil Engines Ltd (KOEL), the flagship company of the centuryold Kirloskar Group. KOEL Green is India's largest selling and most trusted Genset brand for over a decade. Providing back-up power solutions from 2.1 to 5200 kVA for diverse market sectors, "KOEL Green" has over 1 million Gensets in service across the globe.

## **Research and Engineering**

KOEL Gensets are designed and developed indigenously, using modern design & simulation technologies. KOEL's R&D team combines decades of application knowledge, global technology trends and emerging user expectations to develop best-in-class products for the target markets. The products are launched after extensive validation in world-class facilities.





### State-of-the-art Manufacturing

KOEL Green Gensets are manufactured at the state-of-the-art manufacturing facilities of KOEL and authorized GOEMs across India. Common design, modern infrastructure, trained manpower, stringent process controls and standardized material quality ensure that every KOEL Green Genset complies with the standards and meets KOEL's stringent quality norms.

#### Sales Network

A well-trained network of authorized KG Dealers and GOEM Sales teams is spread across India to serve your requirements. KOEL offices at key locations provide further techno-commercial back-up. KOEL Sales teams are equipped to carry-out load study, Genset sizing and techno-commercial support. Installation and commissioning activities are also undertaken in line with KOEL's stringent guidelines.





#### Service Network

As Genset cannot be driven to a Service Station, service has to come to your door-step. KOEL Green Gensets are supported by over 5000 trained Engineers and over 450 well-equipped service outlets throughout India. Standard and custom-made maintenance packages offer a total-peace-of-mind ownership experience. Service response time and quality is centrally monitored for cross-industry bench marking and continual improvement. Customers just need to dial our toll free number and service will be available at the door step.

## 7 Easy steps for a happy Genset Ownership

- Insist on a load-study
- Select the Genset rating as per the load-study and with sufficient margin for future load expansion
- Apply site-selection guidelines carefully
- Insist on installation in line with KOEL Green guidelines
- Ensure adequate size and proper connection of cables
- Understand the Genset operation & maintenance procedures during commissioning
- Follow routine maintenance protocols through authorized KOEL Green service dealers
- Ahmedabad: 079 2692 9687/89 Bengaluru: 080 490 31130 Bhubaneshwar: 0674 258 8047 Chennai: 044 237 44624 Delhi: 011 2871 5826
- Guwahati: 0361 245 7616 Indore: 0731 3913100 Jaipur: 0141 2370007 Kochi: 0484 238 5757 Kolkata: 033 217 0858 Lucknow: 0522 274 1442
- Ludhiana: 0161 254 6668/69 Meerut: 0121 240 1199 Mumbai: 022 6151 1234 Patna: 0612 222 0412 Pune: 020 2581 0341
- Secunderabad: 040 275 34176 / 97

# KIRLOSKAR OIL ENGINES LIMITED

Laxmanrao Kirloskar Road, Khadki, Pune 411 003 INDIA.

www.koelgreen.com



Stamp of Authorised Representative