

62 MAX/62 MAX +

Infrared Thermometer

Users Manual

PN 4060712 April 2012 Rev. 1, 11/12 © 2012 Fluke Corporation. All rights reserved. Printed in China. Specifications are subject to change without notice. All product names are trademarks of their respective companies.

Table of Contents

Title

Page

| Introduction1 | ĺ |
|-------------------------------|----|
| How to Contact Fluke | I. |
| Safety Information | 2 |
| Maintenance | 3 |
| How to Change the Battery6 | 3 |
| How to Clean the Product6 | 3 |
| Specifications | 7 |
| Standards and Agency Approval |) |
| The Product1 | |

i

Introduction

The Fluke 62 MAX and 62 MAX + Infrared Thermometers (the Product) can determine the surface temperature by measuring the amount of infrared energy radiated by the target's surface. Note that the Japanese models indicate Celsius only.

▲Warning

Read all safety information before you use the Product.

How to Contact Fluke

To contact Fluke, call one of the following telephone numbers:

- Technical Support USA: 1-800-44-FLUKE (1-800-443-5853)
- Calibration/Repair USA: 1-888-99-FLUKE (1-888-993-5853)
- Canada: 1-800-36-FLUKE (1-800-363-5853)
- Europe: +31 402-675-200
- Japan: +81-03-6714-3114
- Singapore: +65-6799-5655
- Anywhere in the world: +1-425-446-5500

Or, visit Fluke's website at www.fluke.com.

To register your product, visit http://register.fluke.com.

To see, print, or download the latest manual supplement, visit <u>http://us.fluke.com/usen/support/manuals</u>.

Safety Information

A **Warning** identifies conditions and procedures that are dangerous to the user. A **Caution** identifies conditions and procedures that can cause damage to the Product or the equipment under test.

Table 1 tells you about symbols used on the Product and in this manual.

<u>∧</u>Marning

To prevent eye damage and personal injury:

- Read all safety Information before you use the Product.
- Do not use the Product if it operates incorrectly.
- Use the Product only as specified, or the protection supplied by the Product can be compromised.
- Before you use the Product, inspect the case. Do not use the Product if it appears damaged. Look for cracks or missing plastic.

- See emissivity information for actual temperatures. Reflective objects result in lower than actual temperature measurements. These objects pose a burn hazard.
- Do not look directly into the laser with optical tools (for example, binoculars, telescopes, microscopes). Optical tools can focus the laser and be dangerous to the eye.
- Do not look into the laser. Do not point laser directly at persons or animals or indirectly off reflective surfaces.
- Replace the batteries when the low battery indicator shows to prevent incorrect measurements.
- Do not use the Product around explosive gas, vapor, or in damp or wet environments.
- Use the Product only as specified or hazardous laser radiation exposure can occur.

| Symbol | Meaning | Symbol | Meaning |
|--------|-------------------------------------------------------|--------|----------------------------------------------------------------------------------------------------------------------------------------------------------------------------------------------------------------------------------------------------------------------------------------------------------------------------------------------------------------------------------------------------------------------------------------------------------------------------------------------------------------------------------------------------|
| | Risk of danger. Important information. See Manual. | X | This product complies with the WEEE Directive (2002/96/EC) marking requirements. The affixed label indicates that you must not discard this electrical/electronic product in domestic household waste. Product Category: With reference to the equipment types in the WEEE Directive Annex I, this product is classed as category 9 "Monitoring and Control Instrumentation" product. Do not dispose of this product as unsorted municipal waste. Go to Fluke's website for recycling information. |

Table 1. Symbols

Table 1. Symbols (cont.)

| Symbol | Meaning | Symbol | Meaning |
|-------------------------|-------------------------------------------|--------------------|--------------------------------------------|
| æ | Warning. Laser. | CE | Conforms to European Union directives. |
| Ē | Battery | C N10140 | Conforms to relevant Australian standards. |
|) 沪制01120009号 | Conforms to China Metrology Certification | | |

Maintenance

<u>∧</u>Caution

To avoid damage to the Product, do not leave the thermometer on or near objects of high temperature.

How to Change the Battery

To install or change the AA IEC LR06 battery, open the battery compartment and replace the battery as shown in Figure 16.

How to Clean the Product

Use soap and water on a damp sponge or soft cloth to clean the Product case. Carefully wipe the surface with a moist cotton swab. The swab may be moistened with water. See Figure 17.

| | 62 MAX | 62 MAX + |
|-------------------------------------------------------------------------------|-----------------------------------------------------------------------------------------------------------------------------------------------------------------------------------------------------------------------------------------------------------------------------------------------------------------------------------------------------------------------------------------------------------------------------------------------|---------------------------------------------------------------------------------------------------------------------------------------------------------------------------------------------------------------------------------------------------------------------------------------------------------------------------------------------------------------------------------------------------------------------------------------------------------------------------------------------------------------------------------------------------------------------------------------------------------|
| Temperature Range | -30 °C to 500 °C (-22 °F to 932 °F) | -30 °C to 650 °C (-22 °F to 1202 °F) |
| Accuracy (Calibration geometry with ambient temperature 23 °C ±2 °C) | $ \geq 0 \ ^{\circ}C: \pm 1.5 \ ^{\circ}C \ or \pm 1.5 \ ^{\circ}of $ reading, whichever is greater ($\geq 32 \ ^{\circ}F: \pm 3 \ ^{\circ}F \ or \pm 1.5 \ ^{\circ}of $ reading, whichever is greater) $\geq -10 \ ^{\circ}C \ to < 0 \ ^{\circ}C: \pm 2 \ ^{\circ}C $ ($\geq 14 \ ^{\circ}F \ to < 32 \ ^{\circ}F: \pm 4 \ ^{\circ}F) $ $< -10 \ ^{\circ}C: \pm 3 \ ^{\circ}C $ ($< 14 \ ^{\circ}F: \pm 6 \ ^{\circ}F)$) | $ \begin{array}{l} \geq 0 \ ^{\circ}\text{C: } \pm 1 \ ^{\circ}\text{C or } \pm 1 \ ^{\circ}\text{O f} \\ \text{reading, whichever is} \\ \text{greater} \ (\geq 32 \ ^{\circ}\text{F: } \pm 2 \ ^{\circ}\text{F or} \\ \pm 1 \ ^{\circ}\text{o f reading, whichever} \\ \text{is greater} \) \\ \geq -10 \ ^{\circ}\text{C to } < 0 \ ^{\circ}\text{C: } \pm 2 \ ^{\circ}\text{C} \\ (\geq 14 \ ^{\circ}\text{F to } < 32 \ ^{\circ}\text{F: } \pm 4 \ ^{\circ}\text{F}) \\ < -10 \ ^{\circ}\text{C: } \pm 3 \ ^{\circ}\text{C} \\ (< 14 \ ^{\circ}\text{F: } \pm 6 \ ^{\circ}\text{F}) \end{array} $ |
| Response Time (95 %) | <500 ms (95 % of reading) | <300 ms (95 % of reading) |
| Spectral Response | 8 to 14 microns | |
| Emissivity | 0.10 to 1.00 | |
| Temperature Coefficient | $\pm 0.1 \ ^\circ C/^\circ C$ or $\pm 0.1 \ \%/^\circ C$ of reading (whichever is greater) | |

Specifications

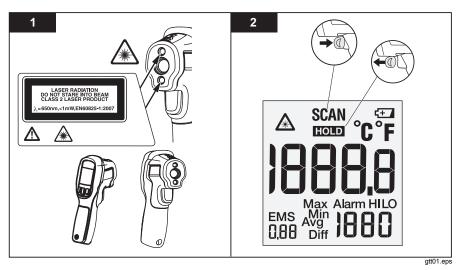
| Optical Resolution | 10:1 (calculated at 90 % energy) | 12:1 (calculated at 90 % energy) |
|------------------------------|---------------------------------------------------------------------|---------------------------------------------------------------------|
| Display Resolution | 0.1 °C (0.2 °F) | |
| Repeatability (% of reading) | ± 0.8 % of reading or ± 1.0 °C (2 °F), whichever is greater | ± 0.5 % of reading or ± 0.5 °C (1 °F), whichever is greater |
| Power | 1 AA IEC LR06 Battery | |
| Battery Life | 10 hours with laser and backlight on | 8 hours with laser and backlight on |
| Weight | 255 g (8.99 oz) | |
| Size | (175 x 85 x 75) mm (6.88 x 3.34 x 2.95) inches | |
| Operating Temperature | 0 °C to 50 °C (32 °F to 122 °F) | |
| Storage Temperature | -20 °C to 60 °C (-4 °F to 140 °F), (without battery) | |
| Operating Humidity | 10 % to 90 % RH non-condensing @ 30 °C (86 °F) | |
| Operating Altitude | 2000 meters above mean sea level | |
| Storage Altitude | 12,000 meters above mean sea level | |

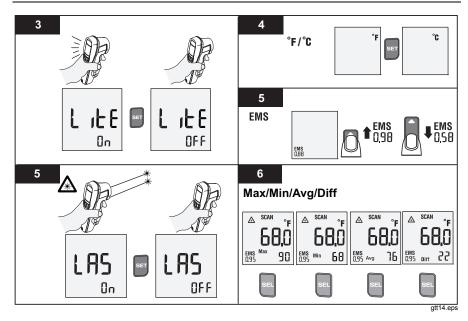
| Ingress Protection Rating | IP 54 per IEC 60529 |
|---------------------------|----------------------------------------------------------------|
| Drop Test | 3 meters |
| Vibration and Shock | IEC 60068-2-6 2.5 g, 10 to 200 Hz, IEC 60068-2-27, 50 g, 11 ms |
| EMC | EN 61326-1:2006 EN 61326-2:2006 |

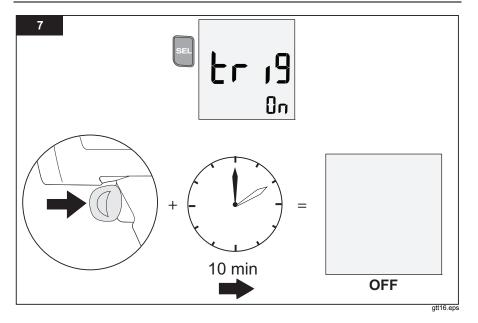
Standards and Agency Approval

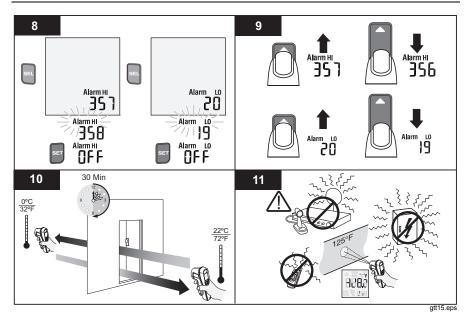
| Compliance | .EN/IEC 61010-1 |
|--------------------|--------------------|
| Laser Safety | EN 60825-1 Class 2 |
| Implement Standard | .Q/SXAV37 |

The Product

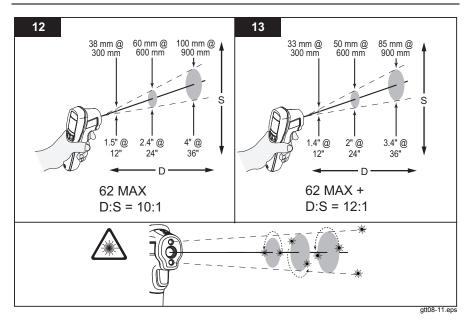


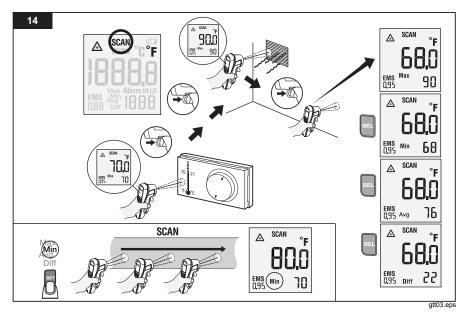






62 MAX/62 MAX + Users Manual





62 MAX/62 MAX + Users Manual

