1ST FLOOR, ABOVE BHAIRAVNATH POST OFFICE, OPP-PRAGATI SOC, NR MEERA CROSS ROAD, BHAIRAVNATH,MANINAGAR, AHMEDABAD-380028 PH:- 079-25431453, 8140179903

 $\begin{array}{c} EMAIL\ ID: \underline{info@sspumpsindia.com}\ , \underline{malharpump@gmail.com}\\ \underline{www.sspumpsindia.com} \end{array}$

LOBE PUMP

A range of High Quality Hygienic Stainless Steel Positive Displacement Pumps for use in the Process Industries

Sailent Features :-

- Pumps are meant for high Mechanical Effiency means less energy Consumption, Lower Cost Smaller Motors, Lower Drive Costs.
- Easy-clean pump head which is ideal for in place cleaning, or can be rapidly stripped for manual cleaning, without disconnecting the pipe work.
- Positive, Uninterrupted Displacement by specially designed rotors creates a steady, gentle pumping action which does not shear, agitate or aerate the product.
- Pumping chambers without pockets or crevices to harbor bacteria or contaminants. No Contact between moving parts and no internal bearings in pump head.
- Solid stainless steel, ASI 316 quality, pumps head, rotors and shafts. Food quality rubber covered and plastic rotors are also available.
- Robust, Cast Iron gear case enclosing oil Lubricated rolling bearings are precision timing gears.
- Generous distance separating the pump head from the gear case.
- End Connection / Port Flanged / Threaded Customized.

Alternative Design Features:

- Pumps are manufactured precisely to satisfy customers' requirements. This is achieved by machining the ports to suit pipe work connections and incorporating various features and facilities.
- We will be pleased to consider pumping needs and problems and to provide "CUSTOMIZED" pumps to meet them. Pumps can be mounted and supplied with drive and auxiliary equipment specially engineered for the installation.

Special Features :-

- Manual Control By-pass
- Relief valve
- Jacked Rotor case
- Electric Heating Tapes



Trouble Free Operation:-

Almost any substance which can be conveyed through a pipe line can be handled by pumps. Stainless Steel Positive Displacement Rotary pumps are specified for the almost efficiency in fluid handling throughout the Bakery , Brewing , Chemical , Confectionery , Cosmetic , Dairy , Food , Medical , Pharmaceutical and Allied Industries.

Positive Benefits:-

- Compact construction, reducing weight and installation space.
- Reversible flow without modification.
- Pump head easily dismantled without pipeline disconnection.
- Non contact of moving parts in product area.
- Rectangular and anlarge inlet ports available for high viscocity and suspended solid products.

Low Maintenance Cost:-

- High capacity roller bearins .Increased life.
- Easily remival cartridge of shafts, gears and bearings for rapid maintenance-reduce down time.

Hygienic Constructrion:-

- AISI 316 Stainless steel Liquid contact parts.
- All external surfaces of pump head machined as per SI Standard.
- Pump and gear housings separated, no risk of oil mixing with product.
- Pump head constructed for in line cleaning.

Typical Applications for Positive Displacement Rotary Lobe Pumps:-

Dairy: - Cream, Milk, Cheese, Curd & Whey, Cottage, Cheese, Yoghurt, Margarine, Butter Bakery: - Batters, Flavorings, Frostings, Fruit Fillings, Fat & Oils, Sweeteners, Yeast Slurry Dough. Meat Packing; - Meat-Emulsions, Ground Meat, Pet Foods, Extracts, Minced Meat, Sausage Meat. Beverage: - Beer, Wort, Yeast, Alcohols & Wines soft Drinks, Fruit Concentrates, Fruit Drinks, Essences.

Pharmaceutical: - Pill Pastes, Syrup, Slurries, Extracts, Latex Emulsion.

Canning: Tomato Paste, Fruit Paste, Cream Style, Vegetables, slurries, Puddings, Jams, Jellies, Salads Dressings, Mayonnaise, Baby Foods, Soups, Stews.

Confectionery: Syrups, Cream Fillings, Chocolates, Coffee Caramel.

Cosmetics: - Heand & Face Creams, Lotion Shampoos, Dyes, Alcohols, Essential Oils.

Pump Head Heating:-

Some high viscocity products are more efficiently pumped by raising their temperatures. Two Standard methods are –Steam / Hot Water Heating (illustrated) or Electrical Heating , which is by elements enclosed in removable jackets and may be applied to existing unheated pump heads. Rotors suitable for high temperatures may be required.

Performance:-

In Different Pressure Range up to 240 PSI And Flow Rate up to 750 LPM.

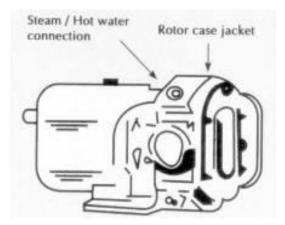
- Low pressure standard models.
- Medium pressure Teflon Bearing Models.
- High pressure overhung Bearing models.

Important factors to be considered:-

- Pump Inlet connection should always be flooded to ensure maximum efficiency.
- Mount pump as close as possible to supply vessel.
- Protection is essential against line blockage or valve closure when using Positive Displacement

Pumps by utilizing one of the following methods.

- 1. Pressure Relief valve built into pump head.
- 2. Pressure Relief valve in discharge Line.
- 3. Torque limiting device between pump & drive.



4. Overload trip on drive.

Where the possibility exists of solid Foreign matter in product, protection must be taken in the suction line by installing a filter or trap.

Drive Units:-

Available mounted on steel base plte with suitable guard.

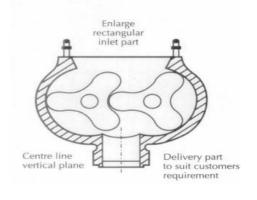
Constant speed:-

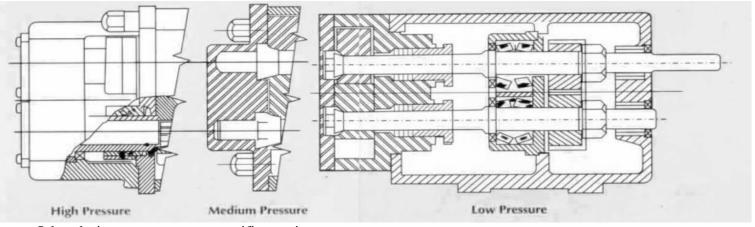
Vee Belts, Geared Motor.

Variable Speed:-

Enclosed Belt Drive, Mechanical Hydraulic.

Portable Units:-





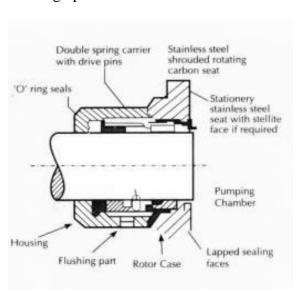
Other designs to customers specific requirements.

Our well trained Technical staffs are capable of discussing individual Pumping Requirements and Specifications.

A design office is available to issue certified drawings for installation purposes and also draw up non standard pumps pumps for special purpose applications.

Mechanical Seals:-

High pressure flushed Bi-Directional rotation.



Delivery Pressure:-

220 lb/in2 (15 bar) Maximum

Inlet Pressure:-

28 ½" (725 mm)hg Maximum Vacuum.

Some Duty Fluids:-

- Aseptic Food Products
- Blood Plasma
- Brine
- Caramel
- Glucose
- Pectin
- Starch Slurries
- Syrups

Enlarged Inlet Rotor Cases:-

High Velocity fluids are pumped more efficiency by using an enlarged inlet rotor case mounted vertically.

Some Duty Fluids:

- Bread Dough
- Butter

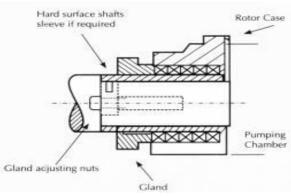
• Dry

Packed Gland:-:-

Unflushed Bi-Directional Rotation

Some Duty Fluids:

- Bread Dough
- Jams



- Brine
- Chocolate Mass
- Liquorice
- Starch Paste

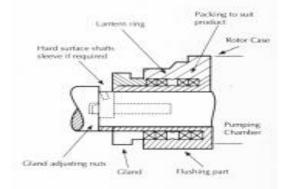
- Malt Extract
- Mustard
- Toothpaste
- Viscous Creams

Packed Gland with Lantern Ring-:-

• Flushed Bi-Chemical Rotation

Some Duty Fluids:

Boiling sugar

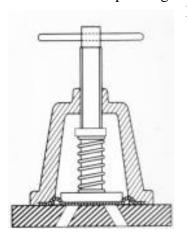


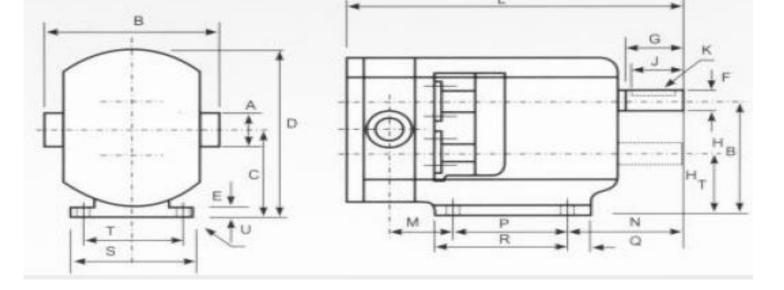
Pressure Relief Valves Manual Control By-Pass:-

Positive Displacement pump installations should include pressure Relief valves and these can be supplied as an integral part of pump front covers.

Pump outputs are easily controlled by alternative front covers incorporating manually operated By-pass valves.

Front cover mounted automatic pressure relief valve dismantled for easy steaming.





BARE PUMP DIMENSONS:

The dimensions shown here are for guidance purpose only and do not include any optional features such as Relief / Bypass , Valves , Support , Bearings or Flanges.

Certified drawing will be supplied on request.

MODEL	A	В	C	D	E	F	G	\mathbf{H}_{B}	Нт	J	K	L	M	N	P	Q	R	S	T	U
LOBE-100	25	165	105	190	15	20	35	77	132	30	6	290	45	100	100	15	130	150	125	11
LOBE-150	40	165	105	190	15	20	35	77	132	30	6	300	50	100	100	15	130	150	125	11
LOBE-200	50	235	150	270	15	30	85	108	192	80	10	500	110	225	136	20	176	218	178	14
LOBE-250	65	235	150	270	15	30	85	108	192	80	10	510	115	225	136	20	176	218	178	14
LOBE-300	80	270	175	320	20	45	110	125	230	85	14	680	125	320	180	20	220	240	204	14
LOBE-400	100	350	220	410	20	55	125	160	290	85	16	850	140	325	225	20	290	300	250	14

MODEL	PORT	MAXIN	IUM HEAD		PUMP MAX CAPACITY			
	CONNECTION	BAR	PSI	MAX	LPM	IGPM		
LOBE-100	25 MM (1")	7	100	960	100	22		
LOBE-150	38 MM (1 ½")	7	100	960	100	35		
LOBE-200	50 MM (2")	7	100	720	300	67		
LOBE-250	65 MM (2 ½")	6	87	720	450	100		
LOBE-300	80 MM (3")	7.6	87	600	480	110		
LOBE-400	100 MM (4")	5	72	600	750	168		